## Tube luminaire RL70LE- 96 N

## 113284000-00641401



ENGINEER OF LIGHT.

LED Energy efficiency category A+ without 22-26 V; DC approx. 50 W approx. 3800 lm approx. 76 lm/W direct neutral white, approx. 5000 K > 80 IP 67 Ш external borosilicate glass, approx. 4.1 kg built-in plug ST16/2 BS pipe clamp (accessory) A=1210 mm D=1156 mm 70 mm A with screwed cable gland light forming

fitted with

work equipment connected load power consumption . Iuminous flux luminous efficacy light distribution light colour color rendering index (CRI) system of protection class of protection usage luminaire body weight (net) mains supply

fastening dimension light output outside diameter side part special features

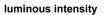


CE



ST16/2 BS

## illuminance

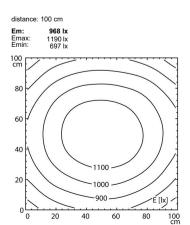


105

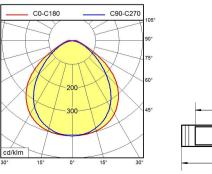
90 75

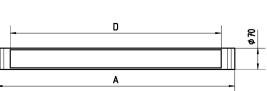
60°

45



C0-C180





Errors and technical changes excepted. Images can vary from original. Photometric and electrical data may vary due to component tolerances.